

# **D** Lunatone

# DALI BUS POWER SUPPLY & EXTENSION

Folder D

Distributed in AU/NZ by

Linear Matrix

# **D**Lunatone **DALI BUS POWER SUPPLY & EXTENSION**





Every DALI system requires a DALI bus power supply. Lunatone bus power supplies (DALI PS) are available for various applications, with currents from 30mA up to 250mA and different housing types. A maximum of 64 addresses can be assigned on the DALI bus.

In order to expand the DALI system Lunatone offers various solutions:

- DALI Expander for power supply and bus extension
- DALI Repeater for the extension of the DALI line
- wDALI Transmitter for the wireless integration of devices

TABLE OF CONTENTS			Folder D
DALI-2 PS - DALI bus power supply	2	wDALI-2 Bluetooth 5 wireless Bridge	
DALI-2 Expander - system expansion & DALI power supply	3	wDALI-2 Extra Long Range wireless Bridge	7
DALI Proxy	5	DALI 4Net - control of 4 DALI lines	8
DALI Repeater	5	DALI-2 Display Bus Extension	9
wDALI GR-Transmitter – Receiver PS20	6	24V DC Power Supply	9
wDALI-2 Bluetooth 5 Long Range Transmitter – Receiver	6	Overview folder A-E	10

### DALI-2 PS - DALI bus power supply

Every DALI system requires a DALI bus supply for the DALI communication of the connected controls, sensors and operating devices.

The DALI-2 PS supplies the entire DALI bus with power, depending on the model this can be up to 250mA (see table below). The DALI-2 PS2 30mA is suitable for smaller DALI installations, it can easily be inserted into a flush-mounted installation box due to its small dimensions.

In addition, Lunatone offers DALI bus supplies with 24-48V DC input and DALI output, for example for systems with a 24-volt

on-board network or systems with an emergency power supply. The DALI-2 PS modules are available for DIN rail, suspended ceiling installation (housing with strain relief) or flush-type installation boxes.


















NAME	ARTICLE NUMBER	INPUT VOLTAGE RANGE	GUARANTEED DALI OUTPUT CURRENT (AT 15V)	MAX. DALI OUTPUT CURRENT	OPERATING TEMPERATURE (TA)	MODEL	DIMENSIONS (MM)
DALI-2 PS	24033444	120 - 240V AC	220mA	250mA	-20°C +55°C	for DIN rail	98 × 17,5 × 57
DALI-2 PS2	24033444-2	110 - 240V AC	200mA	250mA	-20°C +55°C	with strain relief for suspended ceilings	120 × 30 × 22
DALI-2 PS128	24033444-128	110 - 240V AC	128mA	250mA	-20°C +55°C	with strain relief for suspended ceilings	120 × 30 × 22
DALI-2 PS2 30mA	24033444-30	120 - 240V AC	30mA	50mA	-20°C +55°C	for flush-type installation boxes	59 × 33 × 15
DALI-2 PS2 80mA	24033444-80	120 - 240V AC	80mA	120mA	-20°C +55°C	for flush-type installation boxes	59 × 33 × 15
DALI-2 PS24 100mA	24033444-24VDO	24 - 48V DC	100 mA	250mA	-20°C +55°C	for flush-type installation boxes	59 × 33 × 15

DALI-2 Expander - intelligent expansion & DALI bus power supply

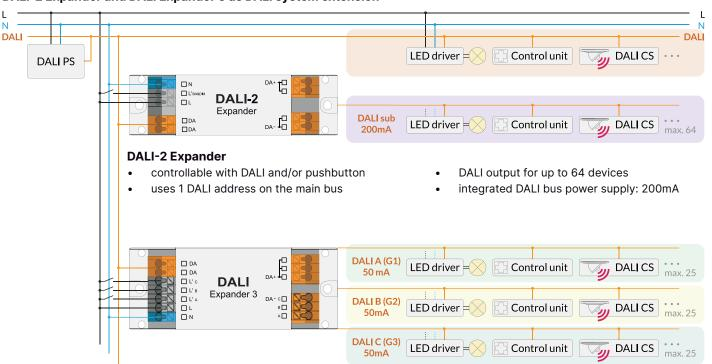
With the DALI-2 Expander or DALI Expander 3 additional DALI sub-lines can be created and supplied with power and information. The connected operating devices within the DALI sub-line can be controlled broadcast via the address of the DALI-2 Expander. Alternatively the DALI sub-line can also be controlled directly via a pushbutton (input SW&DIM). The devices have an integrated DALI bus power supply for the DALI sub-line. Furthermore, the Expander can also be used to increase the line length by 300m.





NAME	ARTICLE NUMBER	INPUT VOLTAGE	DALI BUS POWER SUPPLY	INPUT	OUTPUT	OPERATING TEMPERATURE (TA)	DIMENSIONS (MM)
DALI-2 Expander DO	89452937-DO	120-240V AC	25mA	DALI	DALI	-20°C +55°C	59 × 33 × 15
DALI-2 Expander DIN rail	89452937-HS	120-240V AC	200 mA	DALI / pushbutton	DALI	-20°C +55°C	98 × 17,5 × 57
DALI-2 Expander DES	89452937-DES	120-240V AC	200 mA	DALI / pushbutton	DALI	-20°C +60°C	120 × 30 × 22
DALI Expander 3	89453847-3	100-240V AC	3 × 50mA	DALI / pushbutton	3x DALI	-20°C +60°C	120 × 41 × 22

#### DALI-2 Expander and DALI Expander 3 as DALI system extension



#### **DALI Expander 3**

- controllable with DALI and/or pushbutton 3 pieces
- uses 3 DALI addresses on the main bus
- 3 outputs for up to 25 devices each
- integrated DALI bus power supply: 3×50mA



#### DALI-2 Expander and Expander 3 as DALI System extension (illustration page 3)

With a **DALI-2 Expander** an existing DALI installation can be expanded by up to 64 DALI devices. The connected devices (sub-line) can be controlled with the address of the DALI-2 Expander (1 address). It is possible to connect control units and sensors to the sub-line to control the devices locally, these control signals are not forwarded to the main bus.

**DALI Expander 3** uses 3 DALI addresses on the main bus and can control 3 separate sub-lines. Each sub-line has a 50mA DALI bus supply and each can supply 25 DALI devices.

In order to send DALI commands between sub-lines, group commands can be used (e.g. to control two sub-lines with a single DALI CS sensor). The following group assignments are defined in the factory settings:

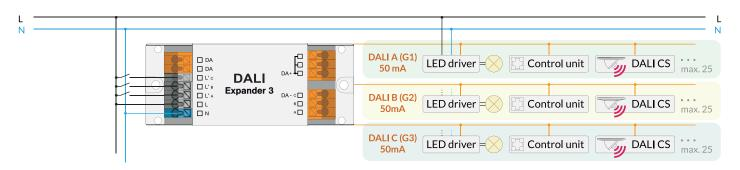
#### **FACTORY SETTING: GROUP ASSIGNMENT**

 $G1 \rightarrow DALi A$   $G5 \rightarrow DALi A + DALi C$   $G2 \rightarrow DALi B$   $G6 \rightarrow DALi B + DALi C$   $G3 \rightarrow DALi C$   $G7 \rightarrow DALi A + DALi B + DALi C$   $G4 \rightarrow DALi A + DALi B$ 

#### DALI-2 Expander and Expander 3 as DALI bus power supply, controllable via pushbutton

The **DALI-2 Expander** can be used as main power supply for a DALI system (200mA). In addition to all the functions of a normal power supply, the entire DALI system can be controlled with a pushbutton (SW&DIM input) to send commands to all devices in the sub-line (broadcast). The factory settings are: on/off, dimming. This way, a simple and inexpensive DALI system can be realised without any programming.

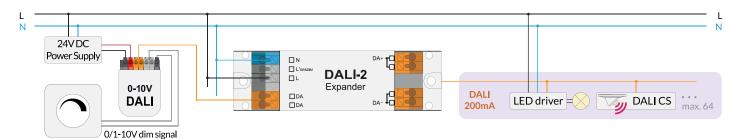
The **DALI Expander 3** has three separate DALI outputs and corresponding inputs for pushbuttons (SW&DIM input), which enables independent dimming of up to three zones. Each output provides 50mA, to power up to 25 DALI devices.



#### DALI-2 Expander and Control Systems with 0/1-10V Signal (xComfort and others)

To convert a 0-10V analog signal into a DALI dimming value, a 0-10V to DALI module is used (Art.Nr.: 86468352). This Lunatone device has an integrated bus supply of 10mA and can supply up to 4 DALI devices. With the help of the DALI-2 Expander up to

64 DALI devices can be controlled via the 0/1-10V signal. The DALI-2 Expander simply needs to be connected to the 0-10V to DALI module.



#### **DALI Proxy**

The compact module is used to expand a DALI circuit and allows the devices connected to the output (DALI OUT) to be easily replaced without re-addressing. On the input side (DALI IN) the DALI Proxy represents one device (1 DALI address) and can be handled like any DALI ballast. All commands received by the device are forwarded broadcast to the underlying devices (DALI OUT). Hence the devices connected to DALI OUT can be controlled via the DALI address of the DALI Proxy. With this module the exchange of a lamp or dimmer is possible without re-addressing!





NAME	ARTICLE NUMBER	INPUT	TYP. DALI CURRENT CONSUMPTION	OUTPUT	DALI BUS POWER SUPPLY	OPERATING TEMPERATURE (TA)	DIMENSIONS (MM)
DALI Proxy	89452887	DALI control input	2mA + lout	DALI (DA+, DA-)	2× 4mA	-20°C +55°C	59 × 33 × 15

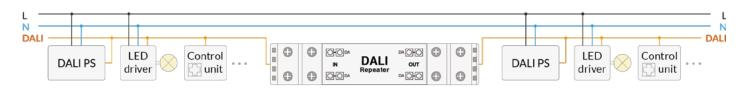


#### **DALI** Repeater

DALI installations have a maximum range of 300 meters. For larger installations, a DALI Repeater can be used to amplify signals and extend the installation by an additional 300m. The DALI Repeater provides a galvanic isolation between DALI input and DALI output. The device supports bidirectional communication and can be used in DALI systems with multiple control devices (multi-master systems and DT8). The DALI Repeater is available in two versions: Art. Nr.:86458401 in a DIN rail housing for the control cabinet and Art.Nr.:86458401-PS with strain relief for suspended ceiling installation and integrated DALI bus power supply for the output.



NAME	ARTICLE NUMBER	STROM- VERSORGUNG	TYP. DALI CURRENT CONSUMPTION	DALI BUS POWER SUPPLY	MODEL	DIMENSIONS (MM)
DALI Repeater DIN rail	86458401	via DALI line	6mA	-	for DIN rail	98 × 17,5 × 57
DALI Repeater PS DIN rail	86458401-PS-HS	via DALI line / 100-240V AC	2mA	200mA	for DIN rail	98 × 17,5 × 57
DALI Repeater PS	86458401-PS	via DALI line / 100-240V AC	2mA	200mA	with strain relief for suspended ceilings	120 × 41 × 22

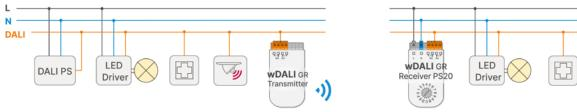


#### wDALI GR-Transmitter - Receiver PS20

wDALI GR Transmitter / Receiver PS is an interface to wirelessly integrate DALI devices into the DALI system. The transmitter is connected to the main DALI bus. The receiver forms a DALI subline that wirelessly receives commands from the main bus. A group can be assigned to the wDALI Receiver using the dial on the device's housing. Commands on the main line directed to this group are forwarded to the entire sub-line. The wDALI Receiver PS20 has a 240V AC input and supplies the DALI sub-line with 20mA for up to 10 DALI devices.



NAME	ARTICLE NUMBER	FEATURES	FREQUENCY	SUPPLY	DALI POWER SUPPLY	RANGE	OPERATING TEMP. (TA)	DIMENSION: (MM)
wDALI GR Transmitter	86459587- GRTM	wireless transmission of DALI commands	2.4 GHz	via DALI line (3.8mA)	-	• up to 150m	-20°C+75°C	59×33×15
wDALI GR 86459587- Receiver PS20 GRRPS		wireless reception of DALI commands     dial on the device for group     selection     commands to the assigned group     are broadcasted to the sub-line	2.4 GHz	mains voltage 210-250VAC 50-60Hz	20mA	outdoors indoors typically 8m-12m	-20°C+60°C	59×33×15
N DALI								- DALI sub 20m



# wDALI-2 Bluetooth 5 Long Range Transmitter – Receiver

Module to wirelessly connect spatially separated DALI loads to a DALI system with Bluetooth 5 Long Range. The transmitter sends DALI commands from the DALI system to one or more receivers. The receiver is available with or without an integrated

DALI PS

receivers. The receiver is available with or without an integrated DALI bus supply. The devices on the sub-line can be controlled via broadcast or an assigned group. Easy configuration with the PC software DALI Cockpit. Support of DALI-2 control commands.



max. 10

DALI

max. 64

NAME	ARTICLE NUMBER	FEATURES	FREQUENCY RANGE	SUPPLY	DALI POWER SUPPLY	RANGE	OPERATING TEMP. (TA)	DIMENSION (MM)
wDALI-2 BT5 Long Range Transmitter	89453321- GRTM	wireless transmission of DALI commands:     Bluetooth 5 Long Range	2.4 GHz	via DALI line (3.8mA)	-	• up to 300m	-20°C+75°C	59×33×15
wDALI-2 BT5 Long Range Receiver	89453321- GRR	wireless reception of DALI commands     TALL Cooley	2.4 GHz	via DALI line (3.8mA)	-	outdoors • indoors - typically	-20°C+75°C	59×33×15
wDALI-2 BT5 Long Range Receiver PS20	89453321- GRRPS	<ul> <li>group assignment: DALI Cockpit</li> <li>commands to the assigned group are <b>broadcasted</b> to the sub-line</li> </ul>	2.4 GHz	mains voltage 210-250VAC / 50-60Hz	20mA	10m-20m	-20°C+60°C	59×33×15
DALI		5955	<u> </u>	62 g.c				DALI S

wDALI-2

Long Range Receiver Driver

### wDALI-2 Bluetooth 5 wireless Bridge

Module to wirelessly connect spatially separated DALI lines (Bluetooth 5). The wireless connection is bidirectional – control is possible from both DALI lines. Additionally, DALI queries are supported. The wireless connection is set up using the PC software DALI Cockpit. The device connected to the DALI Cockpit can be set to Master mode and wirelessly searches for all other modules (Slaves) within range. The Slaves can then be paired with the Master via the Cockpit software. After pairing, the DALI devices on the Slave-DALI-lines can be addressed and configured wirelessly via the wireless DALI bridge that has been set



up. Version with integrated DALI power supply (Art. Nr. 89453348-PS), provides 20mA for the sub-line (up to 10 DALI ballasts).

NAME	ARTICLE NUMBER	FEATURES	FREQUENCY RANGE	SUPPLY	DALI POWER SUPPLY	RANGE	OPERATING TEMP. (TA)	DIMENSIONS (MM)
wDALI-2Bluetooth 5 wireless Bridge	89453348	bidirectional connection:     wireless control and query     of DALI devices between	2.4 GHz	via DALI line (2mA)	-	• up to 300m outdoors	-20°C+55°C	59×33×15
wDALI-2Bluetooth 5 wireless Bridge PS20	89453348-PS	main and sub-lines  configurable operating mode: Master or Slave	2.4 GHz	mains voltage 210-250VAC 50-60Hz	20mA	• indoors typically 10m-20m	-20°C+55°C	59×33×15
DALI PS	LED Driver	wDAL Bluetool wireless B	I-2 th 5	wDAL Bluetor ((* wireless	LED Drive			L N DALI

# wDALI-2 Extra Long Range wireless Bridge

Module to wirelessly connect spatially separated DALI lines (LoRa). The wireless connection is bidirectional – control is possible from both DALI lines. Additionally, DALI queries are supported. The wireless connection is set up using the PC software DALI Cockpit. The device connected to the DALI Cockpit can be set to Master mode and wirelessly searches for all other modules (Slaves) within range. The Slaves can then be paired with the Master via the Cockpit software. After pairing, the DALI devices on the Slave-DALI-lines can be addressed and configured wirelessly via the wireless DALI bridge that has been set up.



Version with integrated DALI power supply (Art. Nr. 86452785-PS), provides 20mA for the sub-line (up to 10 DALI ballasts).

NAME	ARTICLE NUMBER	FEATURES	FREQUENCY RANGE	SUPPLY	DALI POWER SUPPLY	RANGE	OPERATING TEMP. (TA)	DIMENSIONS (MM)
wDALI-2 Extra Long Range wireless Bridge	86452785	bidirectional connection:     wireless control and query	E-LORA 868 MHz	via DALI line (2mA), 210-250VAC / 50-60Hz	-	• up to <b>1km</b> outdoors	-20°C+55°C	59×33×15
wDALI-2 Extra Long Range wireless Bridge PS20	86452785- PS	of DALI devices between main and sub-lines • configurable operating mode: Master or Slave	E-LORA 868 MHz	mains voltage 210-250VAC / 50-60Hz	20mA	typically 100m- 500m	-20°C+55°C	59×33×15
ΠΔΙΙΡς	LED Driver	्रभूष्ट्र WDA Range w Brid	LI-2 Long rireless	wDALI-2 Extra Long Range wireless Bridge Slave	LED			L N DALI

#### DALI 4Net - control of 4 DALI lines

The compact 1DU DIN rail module enables the independent control of up to 4 DALI lines, which equals 256 DALI operating devices. Efficient scaling is possible with external DALI bus supplies.

The DALI 4Net module enables cross-DALI line control using 15 cross-bus zones. The DALI groups from the 4 DALI lines can be assigned to these zones. This makes it possible to extend the effective range of a command beyond its DALI line.

Furthermore, the "Trigger Action" function of the DALI 4Net module enables control devices from one DALI bus to control areas of the other 3 DALI buses.

DALI devices and DALI LED dimmers can be configured via the PC software tool DALI Cockpit via the Ethernet interface of the DALI 4Net.

With the Modbus interface, the DALI 4Net can also be integrated into building management systems (BMS).

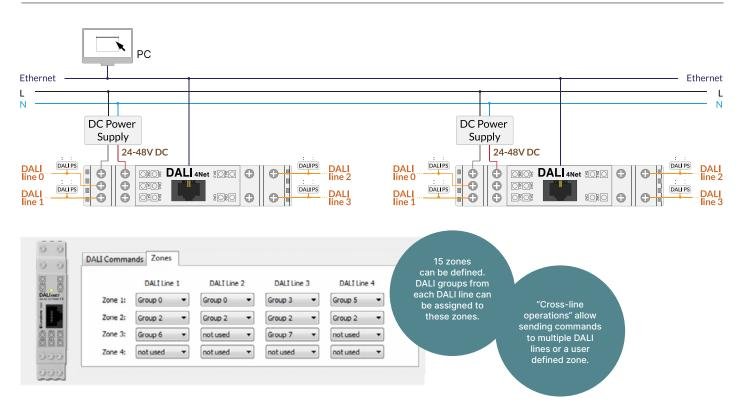
The DALI 4Net is available in a basic version with limited functions (see table), or in an extended version with real time clock (RTC), circadian daylight schedules (CDC), programmable



schedules, cross-line functions for input devices and sensors, emergency function and sensor value recording.

Information from the DALI operating devices can be read and displayed using the PC software tool DALI Visual.

NAME	ARTICLE NUMBER	INTERFACE	POWER SUPPLY	BASIC FUNCTIONS	ADDITIONAL FUNCTIONS	DIMENSIONS (MM)
DALI 4Net Basic	22176666-B	4xDALI, Ethernet	24V DC	<ul> <li>gateway Modbus ↔ DALI</li> <li>ModBus TCP control</li> </ul>	-	98 × 17,5 × 57
DALI 4Net	22176666	4xDALI, Ethernet	24V DC	ModBus TCP queries     zone definition (areas over multiple lines)	<ul> <li>real time clock</li> <li>central scheduling</li> <li>cross-line functions</li> <li>circadian daylight schedule</li> <li>emergency function</li> <li>sensor value polling</li> </ul>	98 × 17,5 × 57



### **DALI-2 Display Bus Extension**

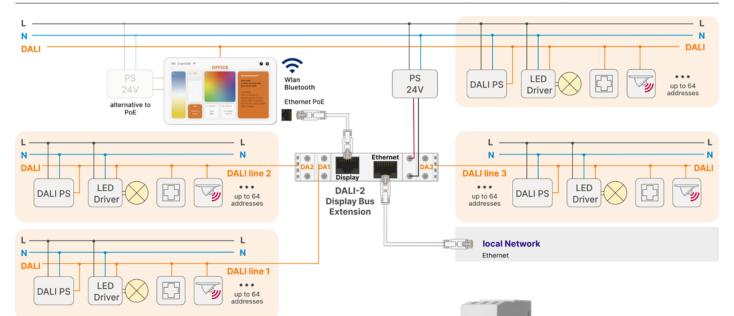
The module is used in combination with a DALI-2 Display 7" Plus or DALI-2 Display 7" Emergency. It allows a DALI system expansion with up to 3 additional DALI lines. The device has 2 Ethernet sockets for connecting the DALI-2 Display and the local network. Up to three DALI lines can be connected via terminals DA1, DA2 and DA3.

The Display Bus Extension Module requires a 24V supply (suitable power supply unit: PS 24V, 300mA, Art. Nr.: 24166012-24HS). The DIN rail housing is suitable for installation in control cabinets.





NAME	ARTICLE NUMBER	DESCRIPTION	INTERFACE	COMPATIBILITY	POWER SUPPLY	DIMENSIONS (MM)
DALI-2 Display	86451848	DALI System Extension for the DALI-2 Display 7" Plus and	network socket - Ethernet	86456840-P 86456840-EM	24VDC	98×18×56
Bus Extension		DALI-2 Display 7" Emergency	network socket - Display	86456840- P-EM		



### 24V DC Power Supply

Module for DIN rail mounting with up to 300mA output current. Module for the installation box with either 60mA or 130mA output current.



NAME	ARTICLE NUMBER	INPUT VOLTAGE	INPUT- CURRENT	OUTPUT- VOLTAGE	OUTPUT- CURRENT	OPERATING TEMP. (TA)	MODEL	DIMENSIONS (MM)
PS 24V 300mA	24166012-24HS	230 V AC	50 mA	24V DC	max. 300mA	-20°C +55°C	for DIN rail	98 × 17,5 × 57
PS 24V 130mA	24166130-24	230 V AC	18 mA	24V DC	max. 130mA	-20°C +55°C	for flush-type installation boxes	59 × 33 × 15
PS 24V 60mA	24166012-24	230 V AC	15 mA	24V DC	max. 60mA	-20°C +55°C	for flush-type installation boxes	59 × 33 × 15

## **D** Lunatone

KNX 4 DALI Gateway

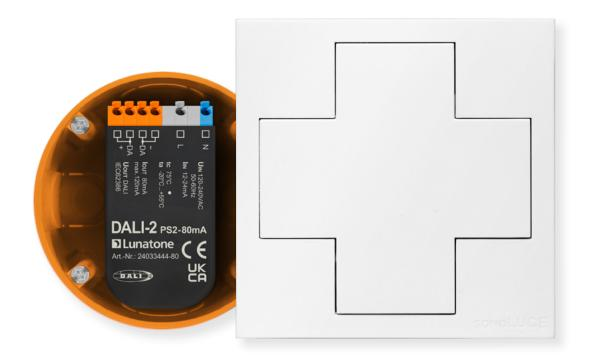




# **OVERVIEW FOLDER A-E**

INPUT DEVICES, CONTROL UN	1IT	S & SENSORS	→ open Folder	Α
DALI-2 Display 4" and 7"	2	wDALI Switch Cross 18	DALI CDC - time based CW-WW control	27
DALI-2 Display 7" - Emergency	4	wDALI Remote 19	DALI-2 RTC+ Timer	28
DALI-2 Display Bus Extension	5	wDALI MC - wireless pushbutton coupler 20	DALI NFC App - settings configuration	28
DALI-2 Touchpanel	6	DALI-2 MC - pushbutton coupler 20	DALI Daylight Bluetooth Interface	29
DALI Touchpanel	8	DALI-2 MC1L - pushbutton coupler 21	DALI-2 Audio Interface	29
DALI Bluetooth Interface	8	DALI-2 MC4L - pushbutton coupler 22	DALI-2 CS	30
DALI Touchpanel Bluetooth 4.0	9	DALI-2 MC1L PS, MC2L PS 22	DALI-2 CS Integration THP LE	34
DALI-2 KNX Room Controller 1	0	DALI-2 MC4L POTI - pushbutton coupler 23	DALI-2 CS Mini	35
DALI-2 Room Controller 1	0	DALI 100K - interface for potentiometer 23	DALI-2 CS Corridor	36
DALI Cockpit Mobile - smartphone app 1	11	EnOcean DALI-2 MC 24	DALI CS with 20mA DALI power supply	37
DALI ROT 1	2	DALI GC(-A) - controlling 2 DALI groups 24	DALI SI, SI-1L	37
DALI-2 ROT 1	4	DALI SC(-A) - controlling 4 DALI scenes 25	DALI-2 LS - light sensor	38
DALI-2 ROT Touch 1	6	DALI LR PS 20mA - auto. reduction 25	DALI Temp - temperature sensor	38
DALI-2 Switch Cross NFC 1	17	DALI-2 Sequencer 26		
PHASE DIMMER, ACTUATORS	& S	SIGNAL CONVERTERS	→ open Folder	В
	2	DALI Jalousie - 230VAC 6	module with 0/1-10V	7
	3	DALI RM8 / RM16 0-10V - relay modules with	DALI 0/1-10V - converting DALI to 0-10V	
DALI-2 4Ch PD - 4 channel phase dimmer		0-10V input 6	1-10V or PWM	8
DALI-2 4Ch E-RM - 4 channel relay control		DALI RM8 / RM16 2×0-10V - for 2 devices	DALI Dim2warm - from DT6 to 2x DT6	9
•	5	with 0-10V input 7	DALI DT8 to DT6 - from DT8-Tc to 2x DT6	
DALI 4Ch RC - 4 channel relay control	5	wDALI RM8 0/1-10V PWM - wireless relay	1Ch LED Booster/Dimmer	10
OPERATING DEVICES 230VAC	; / 4	48V / 24V	→ open Folder	С
1-4 Channels, Constant Voltage (CV)	4	CW-WW, RGB, RGBW - Constant Current 9	240V Operating Devices - DALI LED	
	6	240V Operating Devices - DALI LED Power	Power Supply - Tunable White DT8,	12
CW-WW, RGB, RGBW - Constant Voltage		Supply - 1 Channel DT6, CV-CC 11	CV-CC	12
ovi vvi, koz, kozvi odnotalik vokago				
DALI BUS POWER SUPPLY & EX	(TI	ENSION	→ open Folder	D
DALI-2 PS - DALI bus power supply	2	wDALI GR-Transwithter – Receiver PS20 6	DALI 4Net - control of 4 DALI lines	8
DALI-2 Expander - system expansion &		wDALI-2 Bluetooth 5 Long Range	DALI-2 Display Bus Extension	9
DALI power supply	3	Transwithter - Receiver 6	24V DC Power Supply	9
DALI Proxy	5	wDALI-2 Bluetooth 5 wireless Bridge 7		
DALI Repeater	5	wDALI-2 Extra Long Range wireless Bridge 7		
INTERFACES, TOOLS & GATEW	/A)	/\$	→ open Folder	Ε
DALI Cockpit - PC software	2	DALI-2 KNX Room Controller 10	0-10V DALI - converting 0-10V to DALI w	vith
short introduction on commission a DALI		DALI-2 Room Controller 11	30mA bus supply	17
	2	DALI Cockpit Mobile - Smartphone App 12	4-20mA to DALI Converter - 24V, with	
•	4	DALI Daylight Bluetooth Interface 13	30mA bus supply	18
	4	DALI-2 Audio Interface 13	4-20mA to DALI Converter - 240V, with	
	5	DALI SI, SI-1L 14	30mA bus supply	18
	5	DALI DSI - converting DALI to DSI 14	DALI RM8 / RM16 0-10V	19
· · · · · · · · · · · · · · · · · · ·	6	DALI Dim2warm - from DT6 to 2x DT6 15	DALI RM8 / RM16 2×0-10V	19
	7	DALI DT8 to DT6 - from DT8-Tc to 2x DT6 15	wDALI RM8 0/1-10V PWM - wireless	20
DALI-2 RS232 PS - with DALI bus supply		0-10V DALI - converting 0-10V to DALI with	DALI Yeslousie - 230VAC	20
	8	10mA bus supply 16	DALI 0/1-10V - converting DALI to 0-10V,	
	9	0-10V DALI - converting 0-10V to DALI with	1-10V or PWM	21
	_	Z ZZ ZZ With		

10 1, 2 or 3 channels



Distributed in AU/NZ by



Linear Matrix Australia PTY LTD

Factory 3/27 Pascal Rd Seaford, Victoria, 3198

Tel: +613 8669 2002

Email: sales.au@linearmatrix .com

www.LinearMatrix.com.au